

H-GAC Commercial Food Waste Diversion Roundtable



Agenda

Project Background

Phase 2: H-GAC and NewGen Efforts

Development of Database and GIS Mapping

- Interactive demonstration

Outreach to Entities in Database

Stores | Food Processors/Manufacturers | Collectors

Conduct of Commercial Food Waste Diversion Round Table | May 2, 2017

- Discussion with Food Waste Collection Companies (and Audience)

Recommendations

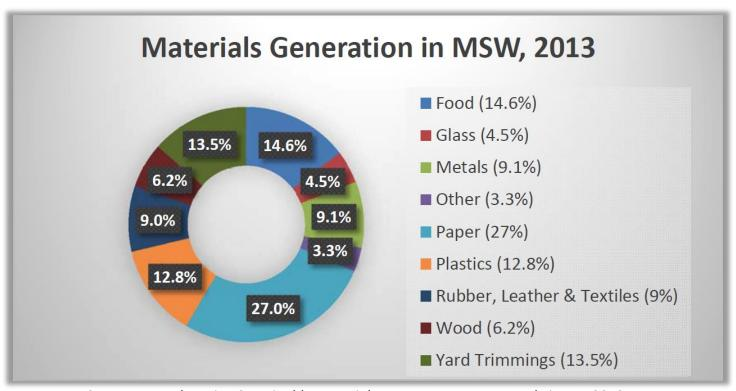




Project Background

Project Background

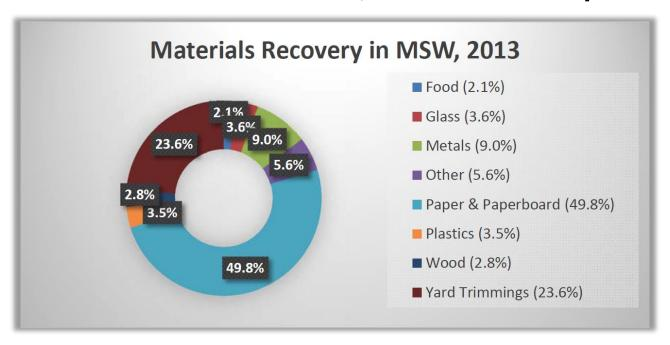
 Americans generated 254 million tons of municipal solid waste in 2013



Source: EPA Advancing Sustainable Materials Management: Facts and Figures 2013

Project Background (cont.)

- 34 percent of the 254 million tons were recovered¹
- Of the 37 million tons of food scraps generated in 2013², only 1.82 million tons were recovered, or less than five percent³



 $^{^{1}}$ 254 million tons * 14.6% = 37 million tons.

 $^{^2}$ 2.1% * 87 million tons = 1.82 million tons. 1.82 million tons ÷ 37 million tons = 4.94%.

³ EPA has since published the 2014 factsheet: 2014 EPA SMM Factsheet

1960 — 2014 (source: EPA)

Table 3. Generation, Recycling, Composting, Combustion with Energy Recovery and Landfilling of MSW, 1960 to 2014 (in millions of tons)

Activity	1960	1970	1980	1990	2000	2005	2010	2012	2013	2014
Generation	88.1	121.1	151.6	208.3	243.5	253.7	251.1	251.8	255.0	258.5
Recycling	5.6	8.0	14.5	29.0	53.0	59.2	65.3	65.6	65.1	66.4
Composting*	neg.	neg.	neg.	4.2	16.5	20.6	20.2	21.3	22.4	23.0
Combustion with energy recovery†	0.0	0.5	2.8	29.8	33.7	31.7	29.3	32.5	33.2	33.1
Landfilling and other disposal‡	82.5	112.6	134.3	145.3	140.3	142.2	136.3	132.4	134.3	136.0

^{*} Composting of yard trimmings, food and other MSW organic material. Does not include backyard composting.

Details might not add to totals due to rounding.


neg. Negligible = less than 5,000 tons or 0.05 percent.

¹ Includes combustion of MSW in mass burn or refuse-derived fuel form, and combustion with energy recovery of source separated materials in MSW (e.g., wood pallets, tire-derived fuel).

[‡] Landfilling after recycling, composting and combustion with energy recovery. Includes combustion without energy recovery.

Purpose of Project

- Food waste is one of the largest components of the waste stream
- Identify and analyze the challenges, opportunities, and solutions to cost effective commercial food waste collection
- How can commercial food waste diversion be implemented?
 - Voluntary
 - Collaborative



Link to report on H-GAC's website: https://www.h-gac.com/community/recycling/documents/CommercialFoodW
asteCollectionStudy2015.pdf



Findings from Prior Report

Select findings from August 2015 prior report (11 total)

Section 4 (Prior Study) – Select Findings (11 Total in Report)

H-GAC area compost processors have significant excess capacity to accept additional food waste

The estimated excess capacity and new capacity in the H-GAC region should be 85,000 to 95,000 tons per year of food waste

- Some grocery stores and commercial food processors in the H-GAC region are currently active in food waste diversion
- 5. One of the biggest barriers to a more active commercial food waste program is the lack of food waste collection companies in the H-GAC region ("chicken or the egg" scenario")
 - Premium costs for service
 - Route density challenges
 - Heavy loads

Section 4 (Prior Study) – Select Findings (cont.)

- 8. Most compost processors are hesitant to accept post-consumer food waste due to contamination issues
- Many businesses who already participate in a food waste program do so because of their dedication to sustainable practices

10. Successful commercial food waste collection programs require ongoing education

ACCEPTABLE FOOD WASTE MATERIALS











Coffee grounds and

Dairy products (milk, cheese, yogurt)

B







Processed foods (pizza, cereal, chips, crackers, cookies, cakes, cooked meat,

Eggs and egg shells Consumable liqu

Cooked meats and fish, including shells and bones, wooden skewers and wooden cocktail sticks

Food soiled paper: paper bags, paper towels and paper napkins; and waved cardboard boxes

ITEMS NOT ACCEPTED









No raw meat products (beef, poultry, pork, seafood

No plastic bags, serve ware, utensils, twist ties, rubber bands

non consumable liquid (vegetable oil or lard

No wood, metal, glass of other non food items

Accepted vs. Not Accepted Food Waste Fiver pub

Charleston County Environmental Management



Recommendations from Prior Study

Select recommendations from August 2015 prior report (18 total)

Section 5 (Prior Study) – Select Recommendations (18 Total in Report)

- 1. H-GAC to host future roundtables
 - Identify and map a process to address the short-, mid-, and longterm recommendations
- 5. Focus initial food waste diversion efforts on commercial food processors, wholesale food distributors, and grocery stores
 - These entities are the largest generators of food waste
 - These facilities generate between 3 5 tons of food waste per week
- 6. Pursue food waste on Produce Row
 - NewGen believes there is material that can be diverted for consumption and composting from this facility

Section 5 (Prior Study) Select Recommendations (cont.)

- 8. Follow up with collection companies regarding expansion into food waste
- 11. Begin development of a GIS database of food waste generators, collectors and processors in the H-GAC planning region
- Develop a database to track generators, collectors and processors of food waste – location, volumes, frequency, etc.



Phase 2: H-GAC and NewGen Efforts

Phase 2: H-GAC and NewGen Efforts

- Develop a GIS database of food waste generators, collectors, and processors in the H-GAC planning region
- Outreach to entities in database
- Roundtable to address key issues concerning the generation, collection, and processing of food waste in the H-GAC region



Development of Database & GIS Mapping

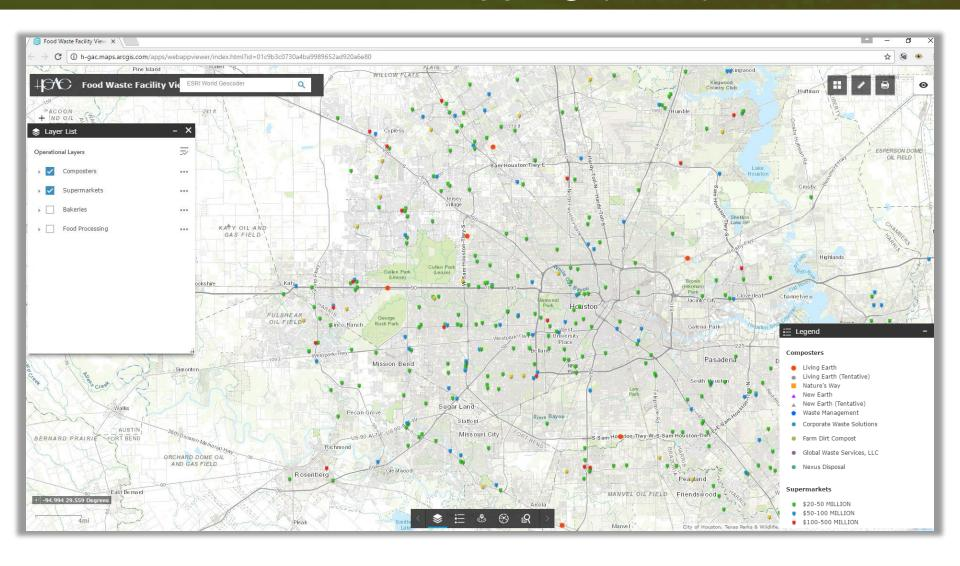
Database and GIS Mapping

- Collaborative tool developed by H-GAC
- Connects haulers, composters, and generators
- Tool will evolve and expand over time
- Initial efforts include:
 - 175+ grocery stores (with sale volumes greater than \$20 million)
 - 45+ food processors (with sale volumes greater than \$20 million)

Database and GIS Mapping (cont.)

			-	-		-					Distance to
OBJECT				NAICC							Distance to
OBJECT		City	County	NAICS	IAICC Description			- Cala Valuma	y SqFt	¥	Composter (Mile)
ID Company			HARRIS		NAICS Description	IFOUR FOOD MANUE	ACTURING	▼ Sale Volume			7.5
40 CORPORATE BRAND I					ALL OTHER MISCELLAN	IEOUS FOOD MANUF	ACTURING		ILLION 100,000		3.7
720 GULF RICE MILLING IN	iC .	HOUSTON	HARRIS		RICE MILLING				ILLION 100,000		
697 AMERICAN RICE INC		FREEPORT	BRAZORIA	_	RICE MILLING			\$100-500 MII	-		30.8
705 RICETEC		ALVIN		_	RICE MILLING			\$100-500 MII			7.4
36 SUPER LOPEZ TORTILI	A FACTORY	HOUSTON	HARRIS		ALL OTHER MISCELLAN			\$50-100 MILL	,	•	6.8
37 AMY FOOD INC		HOUSTON		_	ALL OTHER MISCELLAN			\$50-100 MILL		99,999	7.7
135 RICH PRODUCTS COR	Р	MISSOURI CITY	FORT BEND		ROZEN SPECIALTY FO			\$50-100 MILL	•)+	10.1
239 VA M FOODS LLC		CONROE		_	ROZEN SPECIALTY FO		IG	\$50-100 MILL	ION 100,000)+	3.7
252 GLOBAL COMMODITI	ES CORP	HOUSTON	HARRIS	31131403	CANE SUGAR MANUFA	ACTURING		\$50-100 MILI	LION 100,000)+	7.3
593 WHOLESOME SWEETE	ENERS INC	SUGAR LAND	FORT BEND	31131403	CANE SUGAR MANUFA	ACTURING		\$50-100 MILL	ION 100,000)+	12.4
702 CAL-TEX CITRUS JUICE	E LP	HOUSTON	HARRIS	31142101 F	RUIT & VEGETABLE CA	ANNING		\$50-100 MILL	ION 100,000)+	9.8
718 SUNBEAM BREAD-SC	HOTT'S BAKE	HOUSTON	HARRIS	31181202	COMMERCIAL BAKERIE	ES		\$50-100 MILL	ION 100,000)+	9.6
710 10 103 00100 00 100		DDOOKELIIDE	עוורת	24464202 1	ACAT DROCERCED EDG		,	ĆEO (100 NAII)	1011 40 000	00 000	
	1 Address	_		County	▼ Employment Size		Distance 1-1		composter		
H-E-B FOODS	9595 SIX PIN		THE WOODLANDS			\$100-500 MILLION		100,000+	LIVING EARTH - 1		
H-E-B FOODS	1621 S MASO		KATY	HARRIS	250-499	\$100-500 MILLION		100,000+	LIVING EARTH - I		
H-E-B FOODS	6711 S FRY R		KATY	FORT BEND	500-999	\$100-500 MILLION		100,000+	LIVING EARTH - I		
RANDALLS H-E-B FOODS	4800 W BELL 24224 NORT		HOUSTON CYPRESS	HARRIS HARRIS	250-499 250-499	\$100-500 MILLION \$100-500 MILLION		100,000+ 100,000+	LIVING EARTH - S		
FIESTA MART		SS CREEK PKWY	HOUSTON	HARRIS	100-249	\$50-100 MILLION		100,000+	LIVING EARTH - 0		
H E B STORE	6100 FUQUA		HOUSTON	HARRIS	100-249	\$50-100 MILLION		2,500 - 4,999	LIVING EARTH - S		
KROGER		RCH FOREST DR # 300				\$50-100 MILLION		100,000+	LIVING EARTH - 1		
KROGER	1705 N FRY F		KATY	HARRIS	100-249	\$50-100 MILLION		100,000+	LIVING EARTH - I		
KROGER		IPION FOREST DR	SPRING	HARRIS	100-249	\$50-100 MILLION		100,000+	LIVING EARTH - (
RANDALLS	2250 BUCKT	HORNE PL # 100	THE WOODLANDS	MONTGOME	RY 100-249	\$50-100 MILLION	4.0	100,000+	LIVING EARTH - 1	THE WOO	DLANDS
H-E-B FOODS	10919 LOUE	TTA RD	HOUSTON	HARRIS	250-499	\$50-100 MILLION	4.2	100,000+	LIVING EARTH - 0	CUTTEN R	OAD
H-E-B FOODS	7310 LOUET	TA RD	SPRING	HARRIS	250-499	\$50-100 MILLION	4.3	100,000+	LIVING EARTH - 0	CUTTEN R	OAD
DI MARE FRESH INC	9221 PARK S	OUTH VW	HOUSTON	HARRIS	100-249	\$50-100 MILLION	4.6	100,000+	LIVING EARTH - S	SOUTH BE	LTWAY
99 RANCH MARKET	1005 BLALO	CK RD	HOUSTON	HARRIS	100-249	\$50-100 MILLION	4.8	100,000+	LIVING EARTH - 0	CRAWFO	RD ROAD
H-E-B FOODS	130 SAWDUS		SPRING	MONTGOME		\$50-100 MILLION		100,000+	LIVING EARTH - 7		
RANDALLS	1525 S MAS		KATY	HARRIS	250-499	\$50-100 MILLION		100,000+	LIVING EARTH - I	KATY WES	ST
H-E-B FOODS	10777 KUYK		SPRING	MONTGOME		\$50-100 MILLION		100,000+	LIVING EARTH - 1	THE WOO	DLANDS
KROGER	2222 INTERS		CONROE	MONTGOME		\$50-100 MILLION		100,000+	NEW EARTH INC		
H-E-B FOODS	14498 BELLA		HOUSTON	HARRIS	250-499	\$50-100 MILLION		100,000+	LIVING EARTH - I		
VDO OFF	2004 54450		ODDING.			A		****	· · · · · · · · · · · · · · · · · · ·		

Database and GIS Mapping (cont.)



Database and GIS Mapping (cont.)

Demonstration of GIS tool

H-GAC Food Waste Collaboration Tool



Outreach to Entities in Database

Outreach - Stores

- NewGen contacted grocery store chains (via phone and email)
- Information is still considered proprietary and is difficult to obtain
- Kroger provided anecdotal information: each store department (bakery, produce, etc.) will work with various food rescue organizations near the store to divert food scraps (activities vary by store location)

















Outreach – Food Processors/Manufacturers

- NewGen contacted 30+ entities (via phone and email)
- Information is still considered proprietary and is difficult to obtain
- Success story: tortilla factory in Houston (\$50-100 million sale volume) sends their scraps to area ranches for animal feed product(s)



Success Story: 8th Wonder Brewery

- Craft brewery in a domelike warehouse located in East Downtown Houston
- Spent grain (material remaining after the brewing process) is collected by local farmers in 55 gallon drums
 - Collected 3 x week
 - Compost
 - Tilled into fields
 - Used for animal feed

150-200 drums per week!



8th Wonder Brewery

2202 Dallas Street Houston, TX 77003

Aaron Corsi, Brewmaster | Co-Founder 832.818.3298

aaron@8thwonderbrew.com

Outreach – Collection Companies

- Third party management company for waste and recycling services
- Presently negotiating contracts with several grocery stores, restaurants, and food processors
- Planning to start collection services in May 2017
- Offering 32 & 64 gallon carts, looking at 1 CY container option



Corporate Waste Solutions, LLC 565 South Mason Road #457 Katy, Texas 77450

Candace Seger, LEED AP O+M
President
713.817.1062

cseger@divertmore.com





Farm Dirt Compost

801 N. Emile St. (entrance on Buck St.)
Houston, TX 77020

Danny Wilson 281.552.8119

email@farmdirtcompost.com

- Material travels no more than 41 miles in its entire life cycle
- Two-month process
- Fruit/vegetable (and some wood chips)
- Volume varies (50 to100 tons per week)
- Farm Dirt collects 64-gallon containers from grocery stores
- Wholesalers deliver pallets and Gaylord boxes (~1.5 CY)



Global Waste Services, LLC 7213 East Mount Houston Rd. Houston, Texas 77050

Larry Gronewold 281.449.8500

http://globalwasteusa.com

- Houston company servicing commercial, residential, and industrial customers
- Fleet of over 80 collection vehicles
- Regarding food waste: customer base consists of mainly produce companies and grocery stores
- Material is transported to a third party composting facility

- Established in 2002
- Front load collection trucks as well as roll-off container trucks
- Limited food waste collection
- Challenges are route density and weight issues



Nexus Disposal

6131 Thomas Road Houston, Texas 77041

Steven Zapata 713.996.9090

steven@nexusdisposal.com

- Management company that delivers waste minimization services
- Serves a variety of industries including: grocery stores, retailers, and restaurants
- Success story: Worked with a large grocery store chain to:
 - Recycle more than 27,000 tons of organics
 - Recycle nearly 1,000,000 gallons of used cooking oil
 - Recycle more than 5,500 tons of meat & seafood



Quest Resource Management Group 3481 Plano Pkwy The Colony, TX 75056

Stacey Lyons
Senior Client Services Manager
877.321.1811

StaceyL@QuestRMG.com



Republic Services

5301 Brookglen Drive Houston, Texas 77017

Jaclyn Boltinghouse 281.850.9863

jboltinghouse@republicservices.com

- One of the largest solid waste service providers
 - Commercial, industrial, municipal, and residential customers
- Food waste customers: large distributors
- Material must be contamination free!
- Collaborate with Living Earth

- Other collection companies
 - Liquid Environmental Solutions
 - Waste Management
 - TAP Environmental?
 - Town & Country Garbage?
 - Little Joy Recycling: no longer offers food waste collection; focusing on traditional recycling



Discussion with Food Waste Collection Companies

Discussion with Food Waste Collection Companies

- Company background
- Customer base
- Material collected
- Challenges
- Advice

Questions from the audience?



Recommendations

Recommendations

1. Utilize H-GAC's GIS based mapping tool

enter: generator location company composter (hauler)

- 2. Highlight success stories on H-GAC's website, dedicated page on the following topics:
 - GIS mapping tool
 - Collection company contacts Other information...
- Success stories
- Network (H-GAC members, trade associations, etc.)
- Continue to encourage sharing of "proprietary" information (i.e., where food waste is going)
- Keep "plugging away" not easy, but important!



Thank You! Questions?

Mr. David S. Yanke

dyanke @ newgenstrategies.net

Direct:(512) 649-1254

Cell: (512) 773-5494

