

## **Brays Bayou Trail at Wheeler/Spur 5**

Period Analyzed: Friday, February 01, 2019 to Thursday, February 28, 2019



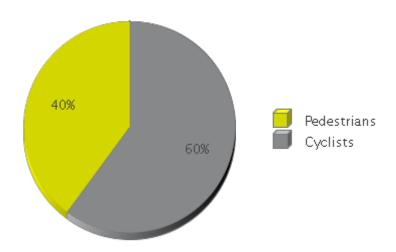




	Total Traffic for the Analyzed Period	Daily Average	Busiest Day of the Week	Distribution	
				IN	OUT
Pedestrians	1,335	48	Wednesday	65	35
Cyclists	2,011	72	Sunday	47	53

IN: Eastbound

**OUT:** Westbound



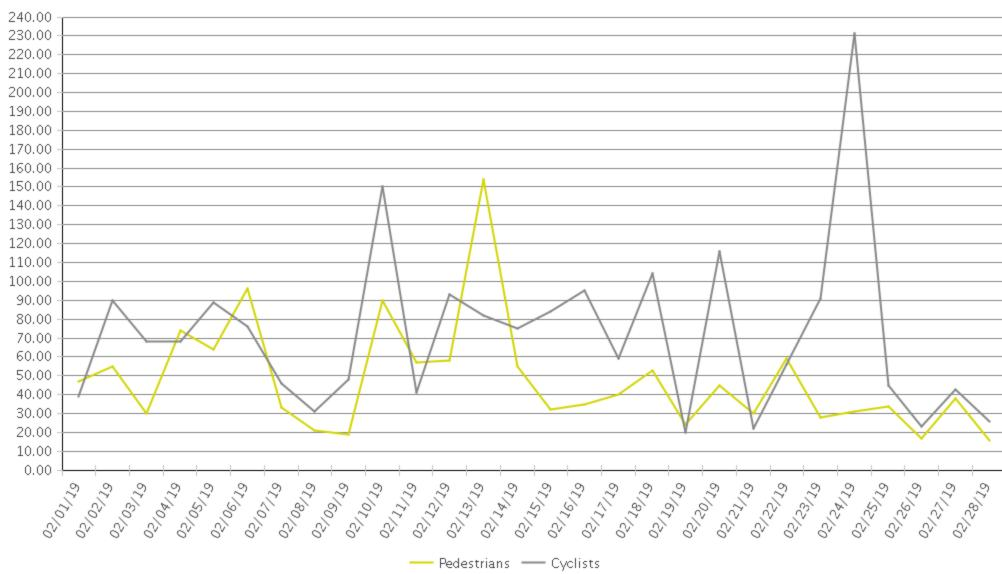
05/22/2019



## **Brays Bayou Trail at Wheeler/Spur 5**



Period Analyzed: Friday, February 01, 2019 to Thursday, February 28, 2019

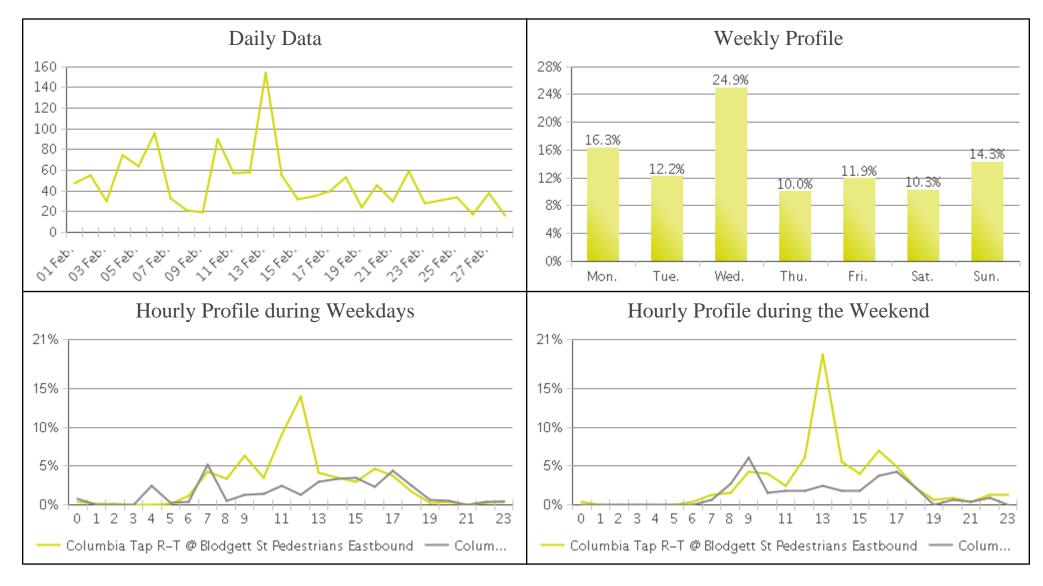




## Brays Bayou Trail at Wheeler/Spur 5 (Ped...

Period Analyzed: Friday, February 01, 2019 to Thursday, February 28, 2019







## Brays Bayou Trail at Wheeler/Spur 5 (Cyc...

Period Analyzed: Friday, February 01, 2019 to Thursday, February 28, 2019



