

Columbia Tap Trail at Blodgett

Period Analyzed: Friday, March 01, 2019 to Sunday, March 31, 2019

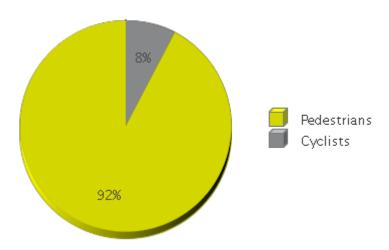






	Total Traffic for the Analyzed		Busiest Day of the Week	Distribution	
	Period			IN	OUT
Pedestrians	6,638	214	Tuesday	56	44
Cyclists	551	18	Saturday	50	50

IN: Northbound OUT: Southbound



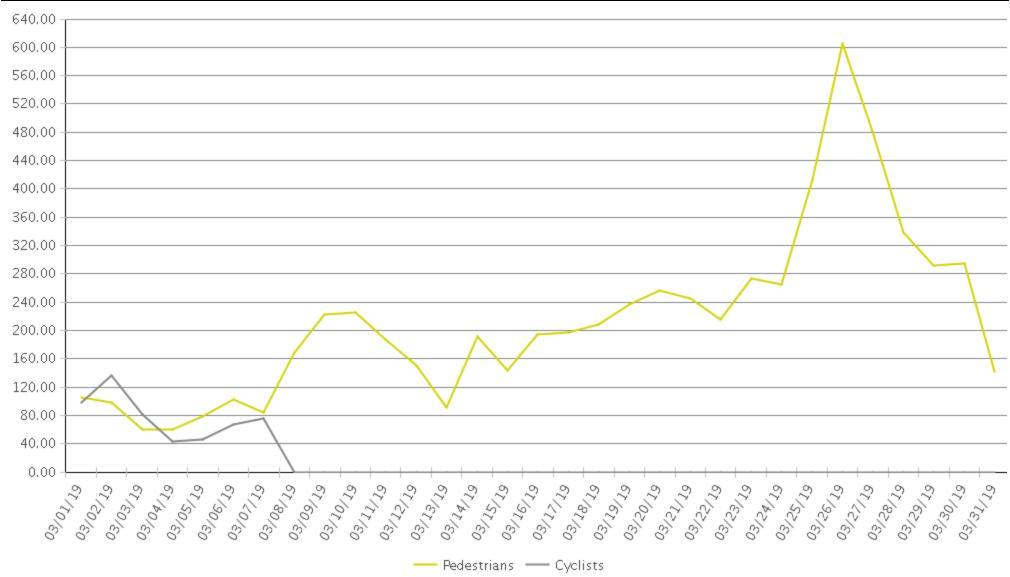
05/22/2019



Columbia Tap Trail at Blodgett



Period Analyzed: Friday, March 01, 2019 to Sunday, March 31, 2019

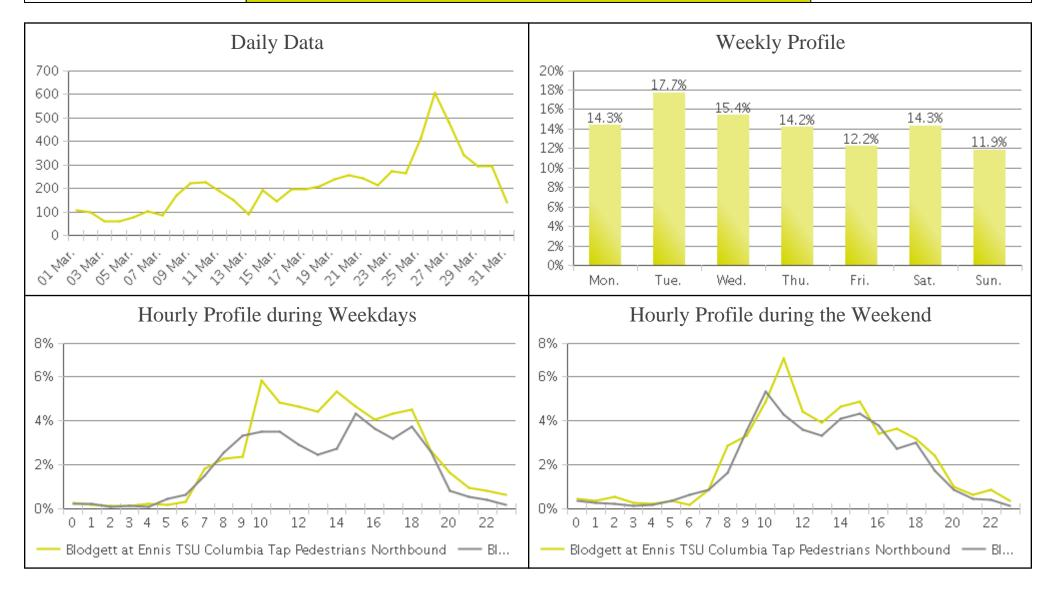




Columbia Tap Trail at Blodgett (Pedestri...

COUNTER COUNTING PEOPLE, ANALYSING DATA

Period Analyzed: Friday, March 01, 2019 to Sunday, March 31, 2019





Columbia Tap Trail at Blodgett (Cyclists...

Period Analyzed: Friday, March 01, 2019 to Sunday, March 31, 2019



