

White Oak Trail at 34th St

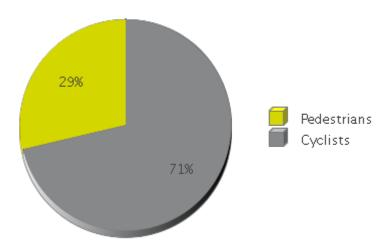
Period Analyzed: Thursday, February 01, 2018 to Wednesday, February 28, 2018







	Total Traffic for the Analyzed Period	Daily Average	Busiest Day of the Week	Distribution	
				IN	OUT
Pedestrians	1,512	54	Sunday	67	33
Cyclists	3,761	134	Sunday	72	28



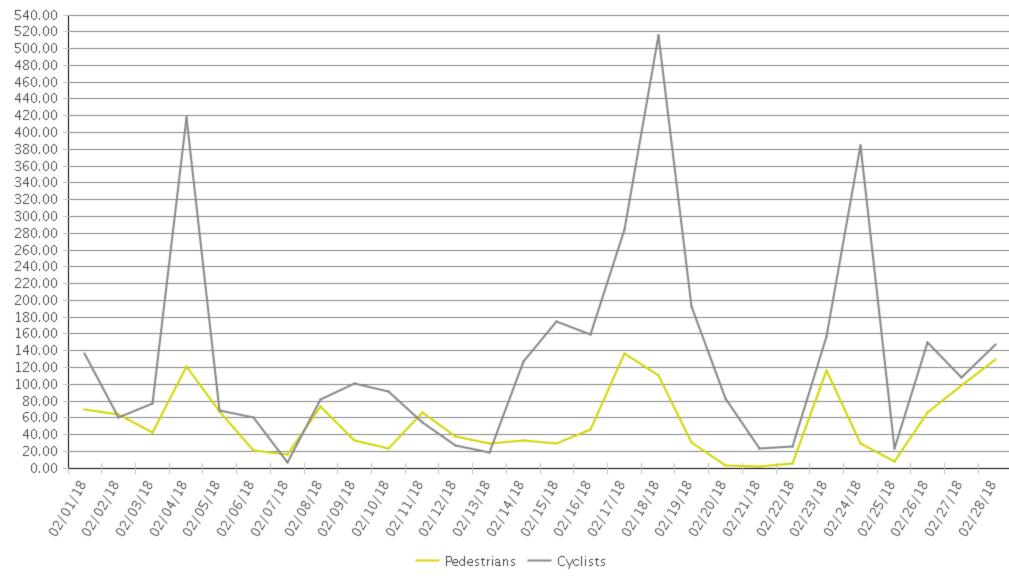
03/01/2018



White Oak Trail at 34th St



Period Analyzed: Thursday, February 01, 2018 to Wednesday, February 28, 2018

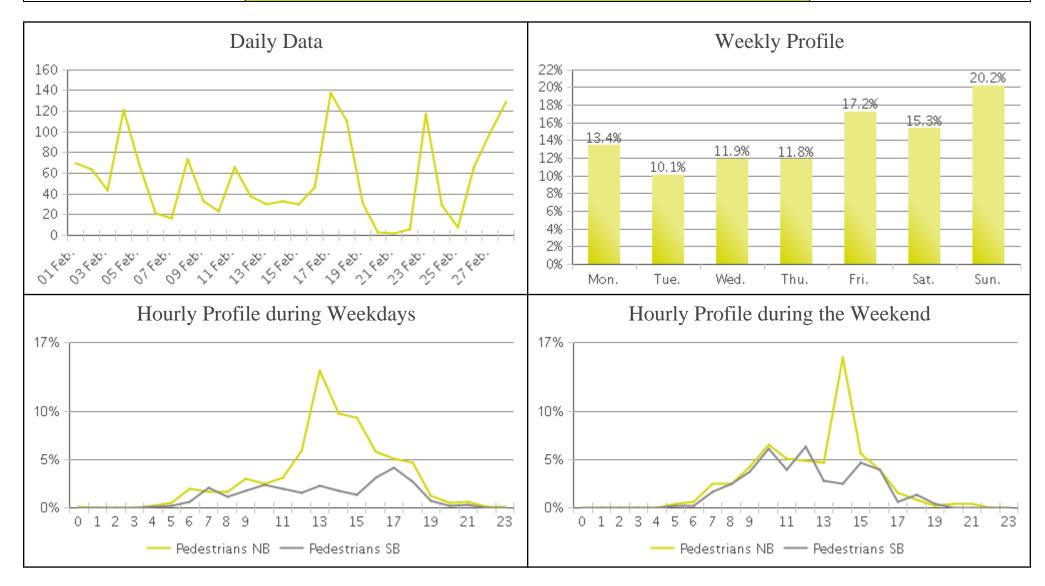




White Oak Trail at 34th St (Pedestrians)



Period Analyzed: Thursday, February 01, 2018 to Wednesday, February 28, 2018





White Oak Trail at 34th St (Cyclists)

Period Analyzed: Thursday, February 01, 2018 to Wednesday, February 28, 2018



