

Columbia Tap Trail at Blodgett

Period Analyzed: Wednesday, July 01, 2020 to Friday, July 31, 2020

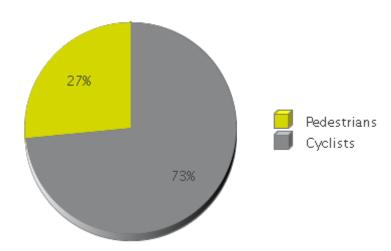




| | Total Traffic for the Analyzed Period | Daily Average | Busiest Day of the Week | Distribution | |
|-------------|---|---------------|-------------------------|--------------|-----|
| | | | | IN | OUT |
| Pedestrians | 3,389 | 109 | Monday | 55 | 45 |
| Cyclists | 9,383 | 303 | Sunday | 56 | 44 |

IN: Northbound

OUT: Southbound



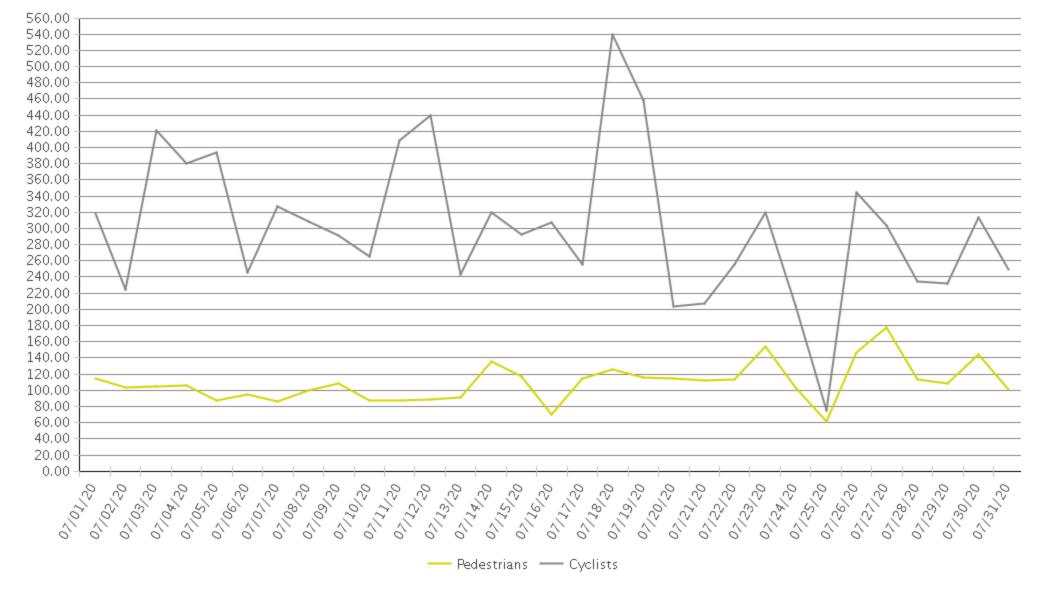




Columbia Tap Trail at Blodgett

Period Analyzed: Wednesday, July 01, 2020 to Friday, July 31, 2020



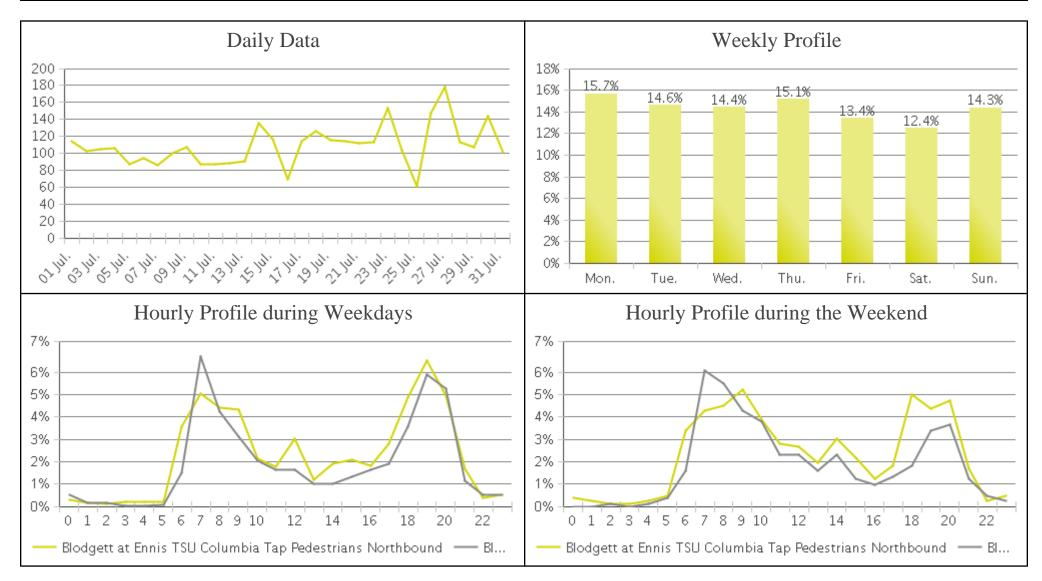




Columbia Tap Trail at Blodgett (Pedestri...

Period Analyzed: Wednesday, July 01, 2020 to Friday, July 31, 2020







Columbia Tap Trail at Blodgett (Cyclists...

Period Analyzed: Wednesday, July 01, 2020 to Friday, July 31, 2020



