

## White Oak Trail at 34th St

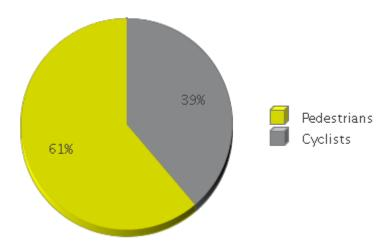
Period Analyzed: Wednesday, January 01, 2020 to Friday, January 31, 2020







	Total Traffic for the Analyzed Period	Daily Average	Busiest Day of the Week	Distribution	
				IN	OUT
Pedestrians	8,366	270	Sunday	31	69
Cyclists	5,301	171	Sunday	85	15



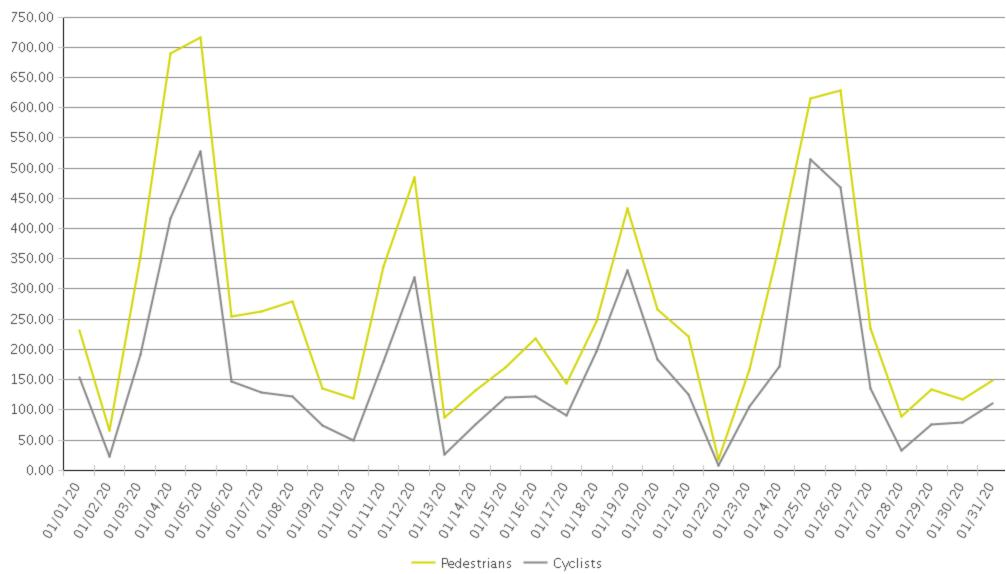
06/25/2020



## White Oak Trail at 34th St



Period Analyzed: Wednesday, January 01, 2020 to Friday, January 31, 2020

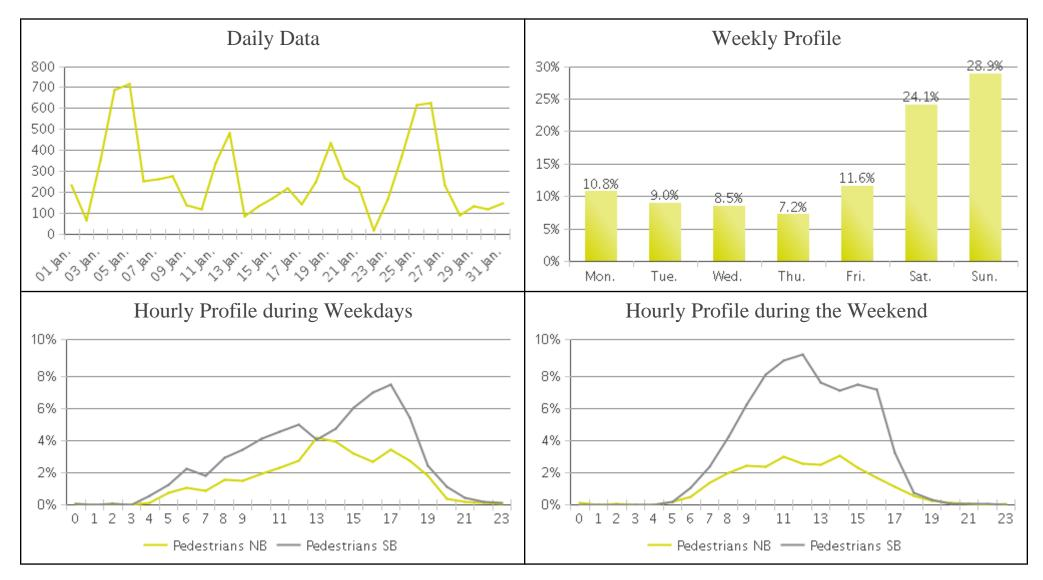




## White Oak Trail at 34th St (Pedestrians)



Period Analyzed: Wednesday, January 01, 2020 to Friday, January 31, 2020





## White Oak Trail at 34th St (Cyclists)

Period Analyzed: Wednesday, January 01, 2020 to Friday, January 31, 2020



