

White Oak Trail at 34th St

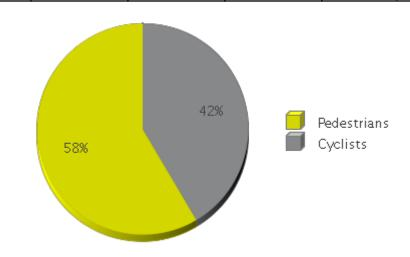
Period Analyzed: Monday, October 01, 2018 to Wednesday, October 31, 2018





	Total Traffic for the Analyzed Period	Daily Average	Busiest Day of the Week	Distribution	
				IN	OUT
Pedestrians	8,711	281	Sunday	27	73
Cyclists	6,180	199	Sunday	84	16



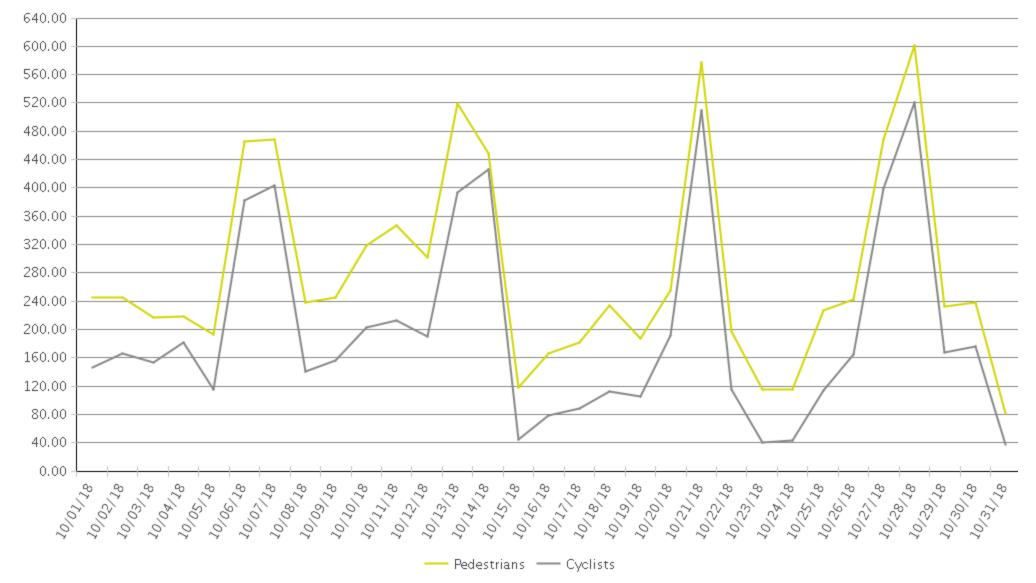




White Oak Trail at 34th St

Period Analyzed: Monday, October 01, 2018 to Wednesday, October 31, 2018





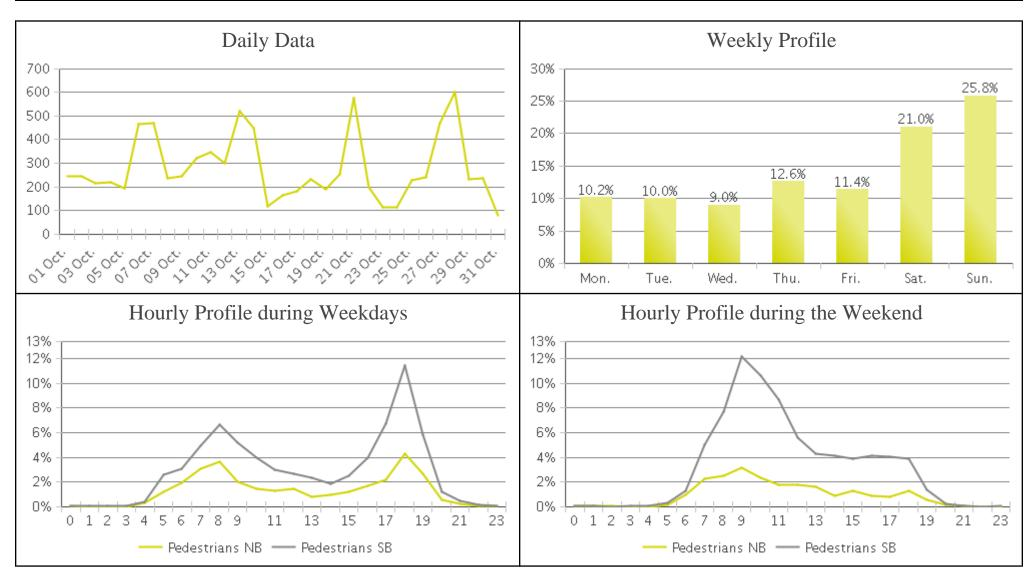
05/22/2019



White Oak Trail at 34th St (Pedestrians)

Period Analyzed: Monday, October 01, 2018 to Wednesday, October 31, 2018







White Oak Trail at 34th St (Cyclists)

Period Analyzed: Monday, October 01, 2018 to Wednesday, October 31, 2018



