

Columbia Tap Trail at Blodgett

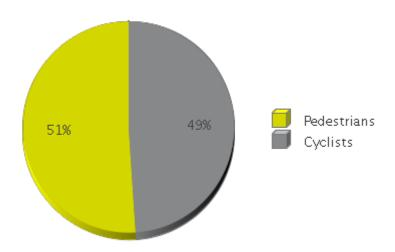
Period Analyzed: Saturday, September 01, 2018 to Sunday, September 30, 2018





	Total Traffic for the Analyzed	Daily Average	Busiest Day of the Week	Distribution	
	Period			IN	OUT
Pedestrians	3,239	108	Thursday	51	49
Cyclists	3,104	103	Sunday	59	41

IN: Northbound OUT: Southbound



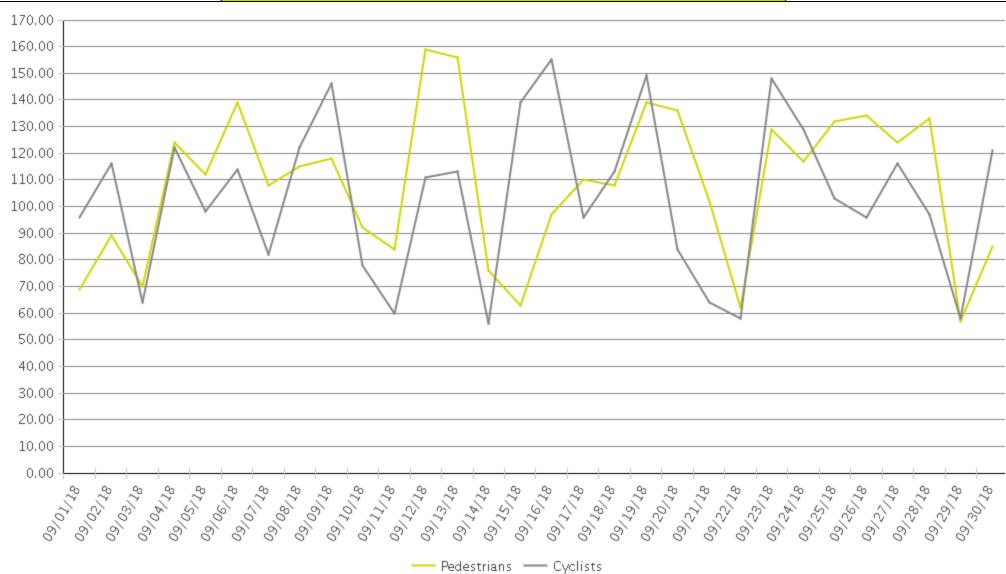
05/22/2019



Columbia Tap Trail at Blodgett



Period Analyzed: Saturday, September 01, 2018 to Sunday, September 30, 2018

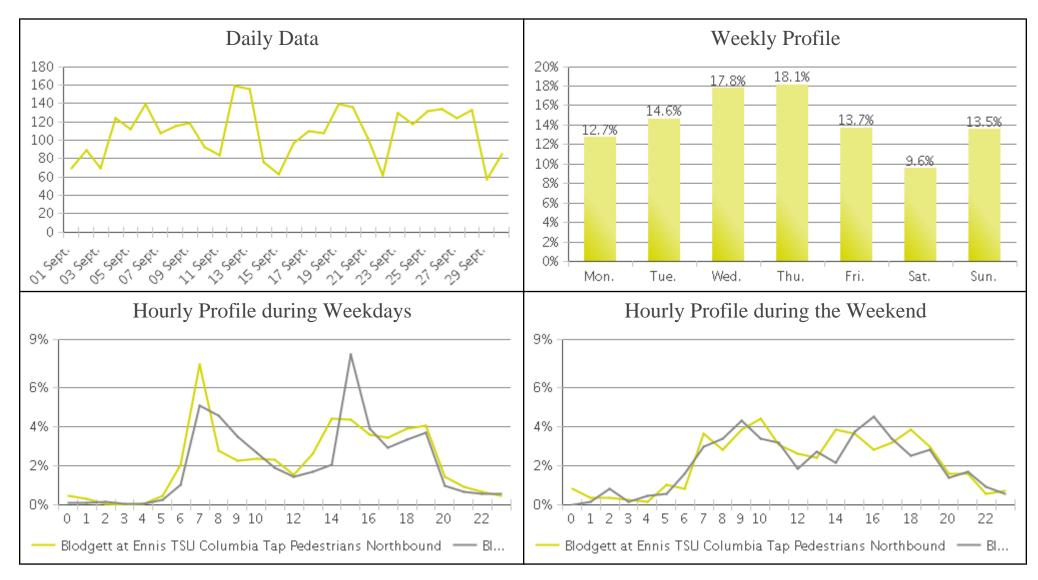




Columbia Tap Trail at Blodgett (Pedestri...

Period Analyzed: Saturday, September 01, 2018 to Sunday, September 30, 2018







Columbia Tap Trail at Blodgett (Cyclists...



Period Analyzed: Saturday, September 01, 2018 to Sunday, September 30, 2018

