

## White Oak Trail at 5th St

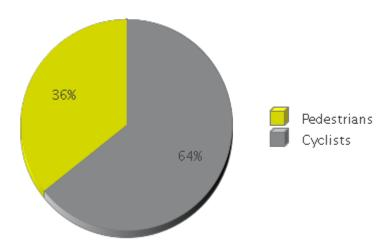
Period Analyzed: Friday, January 01, 2016 to Saturday, December 31, 2016







	Total Traffic for the Analyzed	Daily Average	Busiest Day of the Week	Busiest Month of the Year	Distribution	
	Period				IN	OUT
Pedestrians	120,004	328	Saturday	April 16: 13,284	61	39
Cyclists	215,893	590	Sunday	October 16: 22,880	65	35



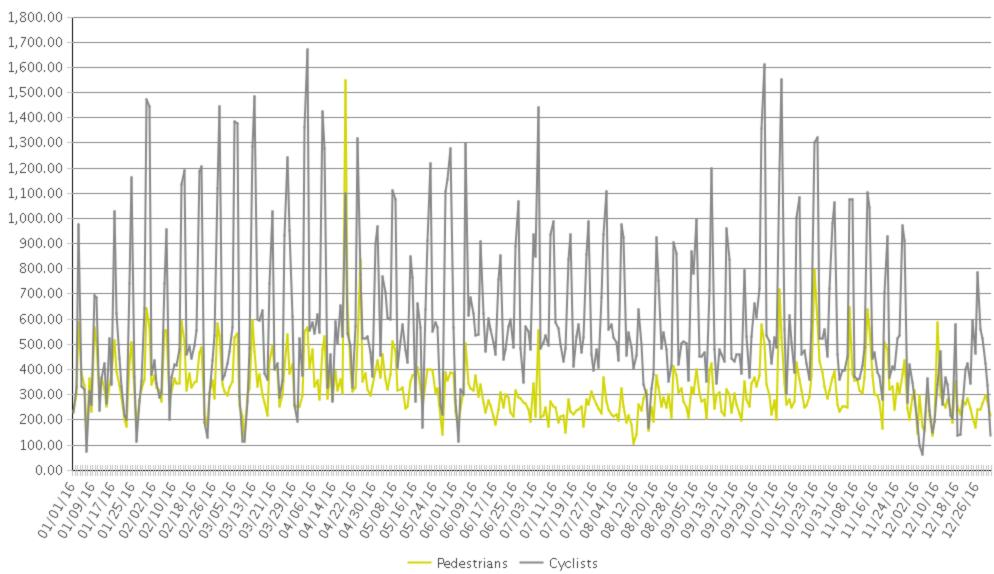
06/15/2017



## White Oak Trail at 5th St



Period Analyzed: Friday, January 01, 2016 to Saturday, December 31, 2016

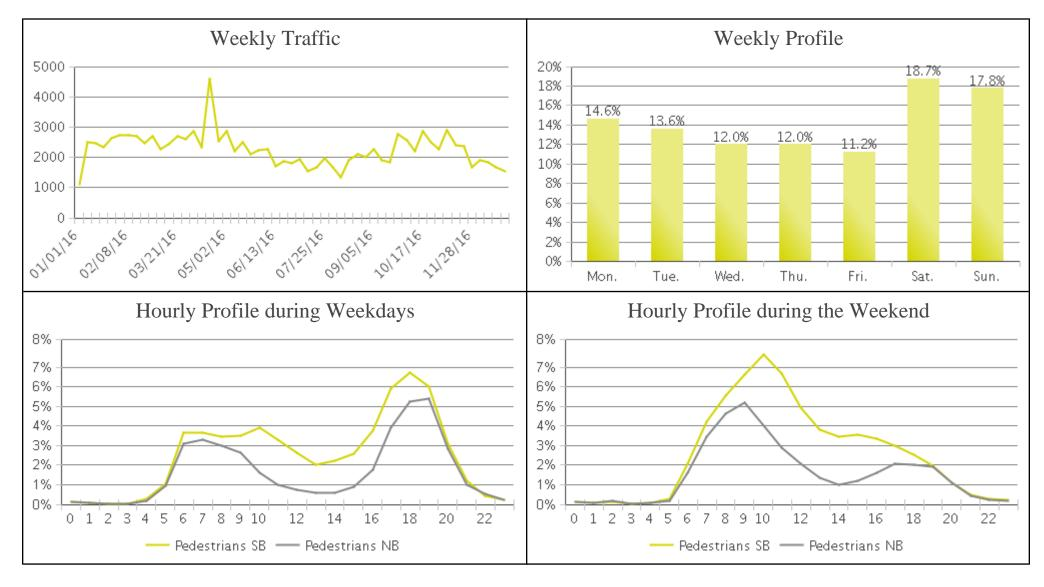




## White Oak Trail at 5th St (Pedestrians)

Period Analyzed: Friday, January 01, 2016 to Saturday, December 31, 2016







## White Oak Trail at 5th St (Cyclists)

Period Analyzed: Friday, January 01, 2016 to Saturday, December 31, 2016



