

## White Oak Trail at 34th St

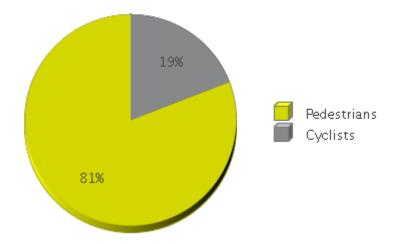
Period Analyzed: Saturday, February 01, 2020 to Saturday, February 29, 2020







	Total Traffic for the Analyzed Period	Daily Average	Busiest Day of the Week	Distribution	
				IN	OUT
Pedestrians	26,018	897	Saturday	75	25
Cyclists	6,164	213	Sunday	85	15



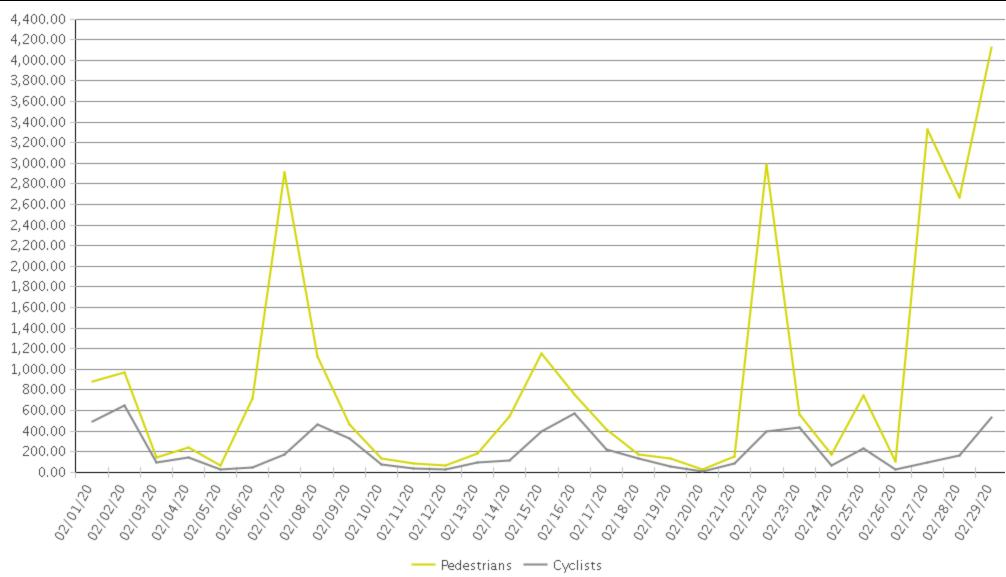
06/25/2020



## White Oak Trail at 34th St



Period Analyzed: Saturday, February 01, 2020 to Saturday, February 29, 2020

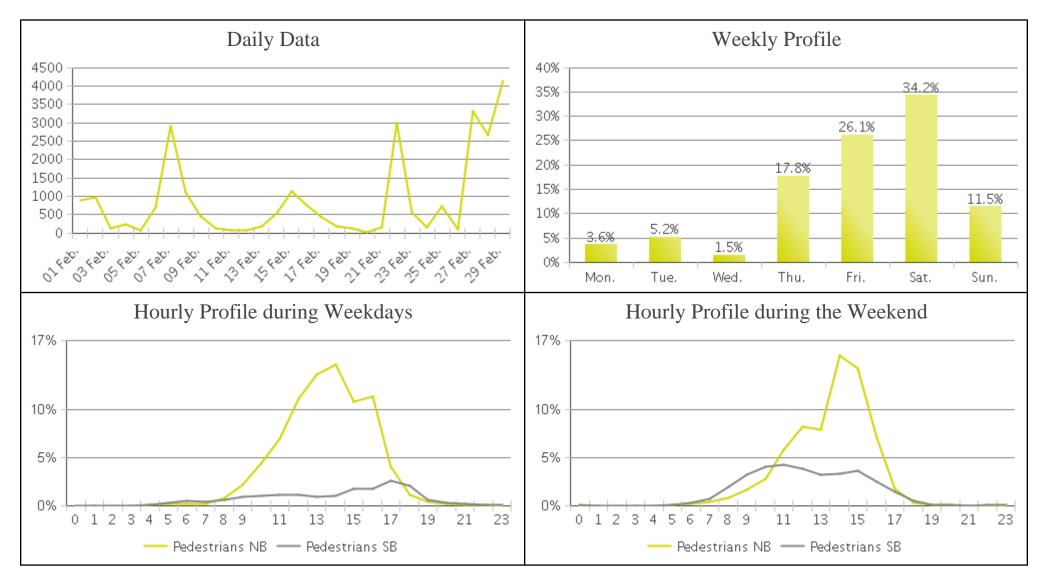




## White Oak Trail at 34th St (Pedestrians)



Period Analyzed: Saturday, February 01, 2020 to Saturday, February 29, 2020





## White Oak Trail at 34th St (Cyclists)

Period Analyzed: Saturday, February 01, 2020 to Saturday, February 29, 2020



