

## **Brays Bayou Trail at Wheeler/Spur 5**

Period Analyzed: Monday, July 01, 2019 to Wednesday, July 31, 2019

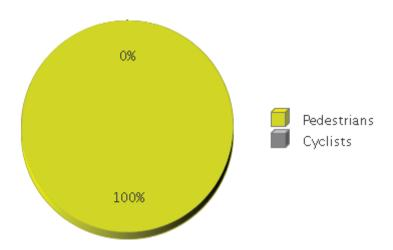






	Total Traffic for the Analyzed Period	Daily Average	Busiest Day of the Week	Distribution	
				IN	OUT
Pedestrians	3,995	129	Sunday	46	54
Cyclists	0	0	Thursday	0	0

IN: Eastbound OUT: Westbound

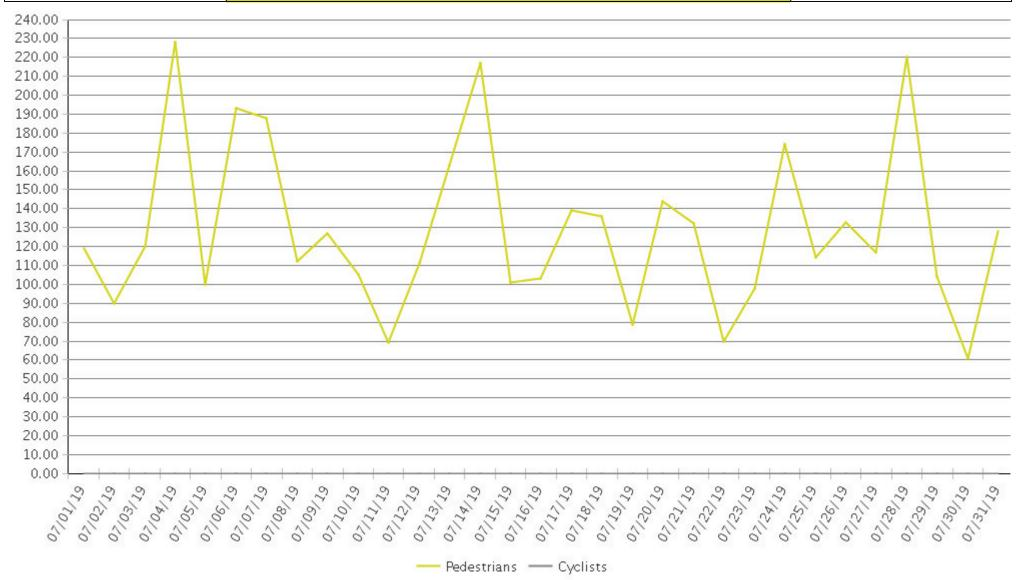




## **Brays Bayou Trail at Wheeler/Spur 5**

COUNTER COUNTER ANALYSING DATA

Period Analyzed: Monday, July 01, 2019 to Wednesday, July 31, 2019

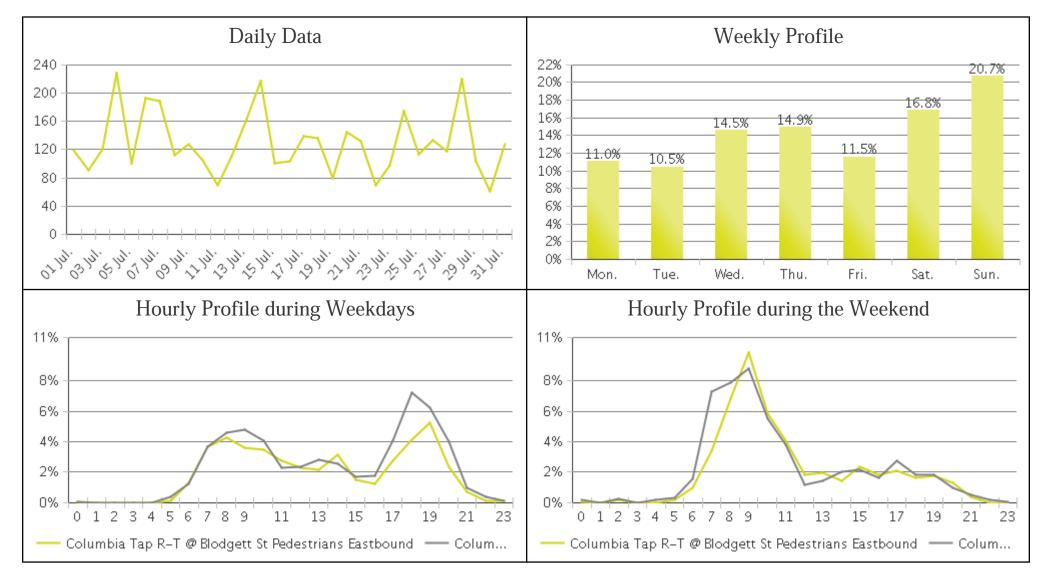




## Brays Bayou Trail at Wheeler/Spur 5 (Ped...

Period Analyzed: Monday, July 01, 2019 to Wednesday, July 31, 2019







## Brays Bayou Trail at Wheeler/Spur 5 (Cyc...

COUNTER COUNTER COUNTING PEOPLE, ANALYSING DATA

Period Analyzed: Monday, July 01, 2019 to Wednesday, July 31, 2019

