

## **Columbia Tap Trail at Blodgett**

Period Analyzed: Wednesday, April 01, 2020 to Thursday, April 30, 2020

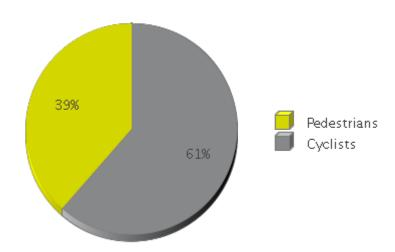




	Total Traffic for the Analyzed Period	Daily Average	Busiest Day of the Week	Distribution	
				IN	OUT
Pedestrians	5,948	212	Thursday	51	49
Cyclists	9,472	338	Sunday	53	47

IN: Northbound

OUT: Southbound



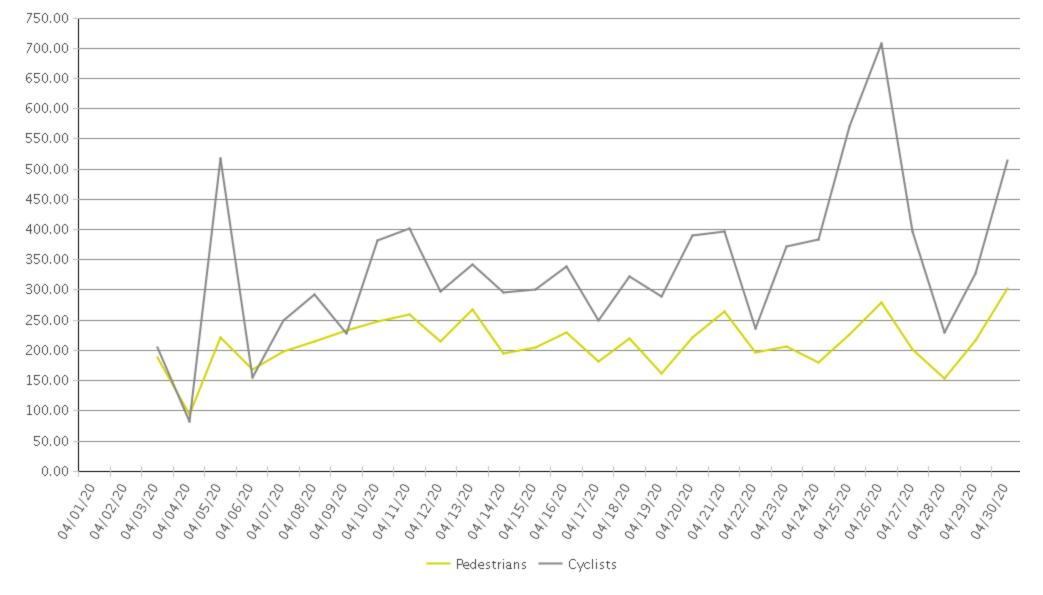




## **Columbia Tap Trail at Blodgett**

Period Analyzed: Wednesday, April 01, 2020 to Thursday, April 30, 2020



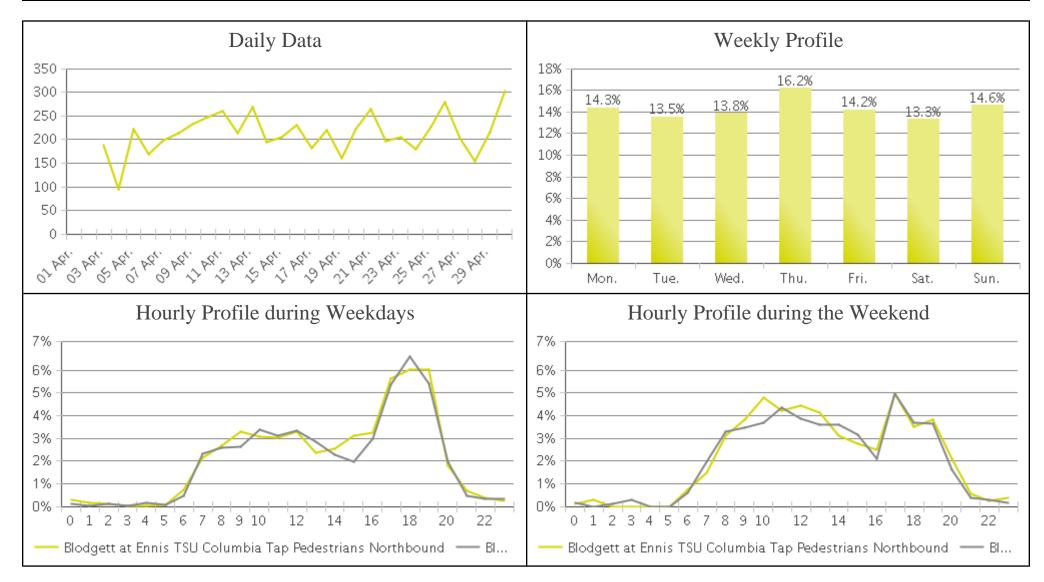




## **Columbia Tap Trail at Blodgett (Pedestri...**

Period Analyzed: Wednesday, April 01, 2020 to Thursday, April 30, 2020







## **Columbia Tap Trail at Blodgett (Cyclists...**

Period Analyzed: Wednesday, April 01, 2020 to Thursday, April 30, 2020



