

White Oak Trail at 34th St

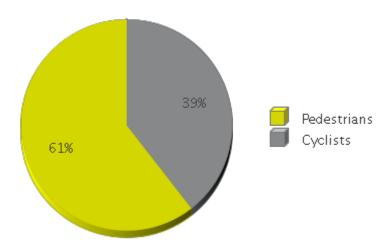
Period Analyzed: Friday, March 01, 2019 to Sunday, March 31, 2019







	Total Traffic for the Analyzed Period	Daily Average	Busiest Day of the Week	Distribution	
				IN	OUT
Pedestrians	10,723	346	Saturday	35	65
Cyclists	6,992	226	Saturday	83	17



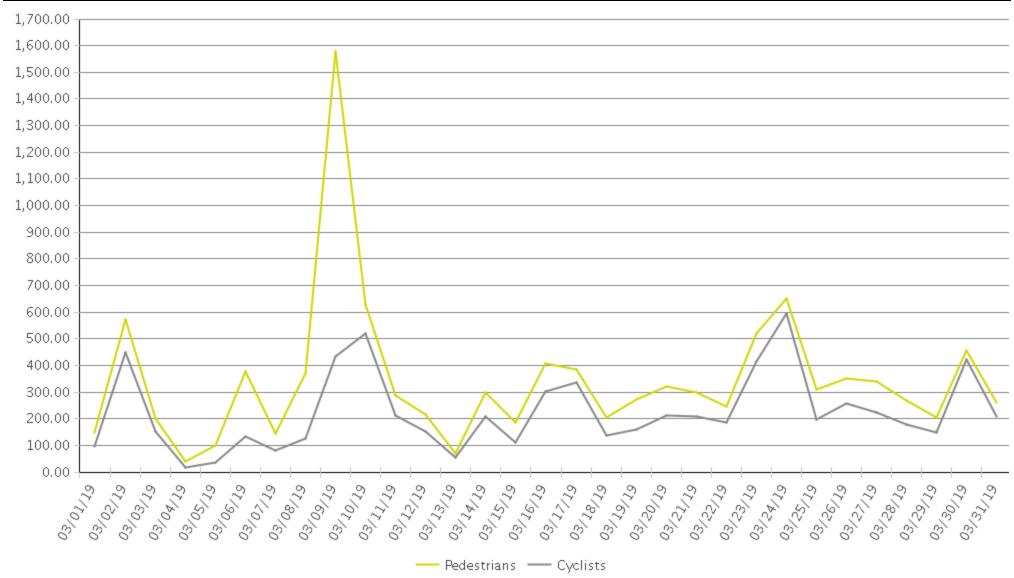
05/22/2019



White Oak Trail at 34th St

COUNTER PEOPLE, ANALYSING DATA

Period Analyzed: Friday, March 01, 2019 to Sunday, March 31, 2019

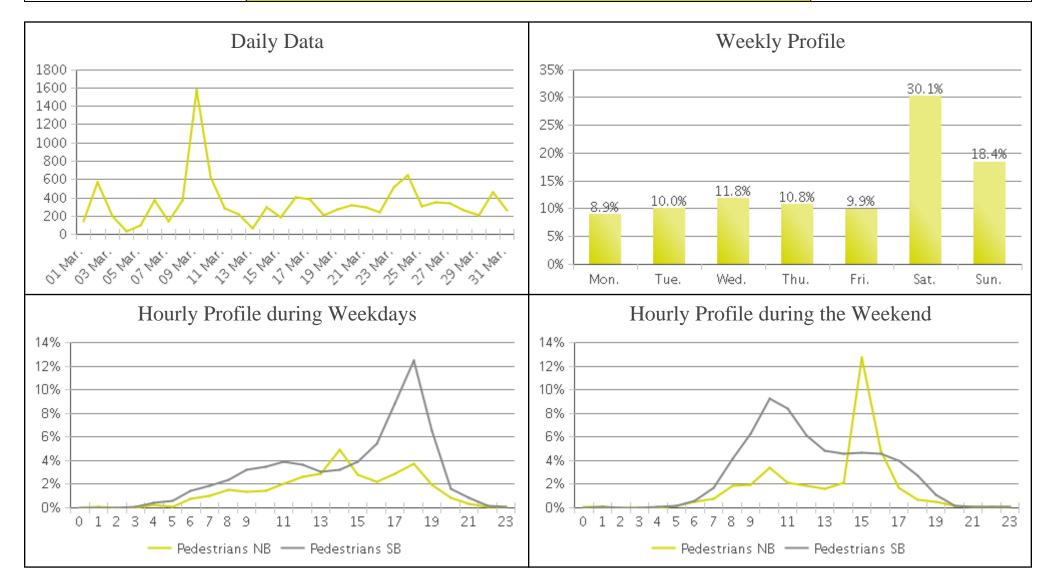




White Oak Trail at 34th St (Pedestrians)

COUNTING PEOPLE, ANALYSING DATA

Period Analyzed: Friday, March 01, 2019 to Sunday, March 31, 2019





White Oak Trail at 34th St (Cyclists)

Period Analyzed: Friday, March 01, 2019 to Sunday, March 31, 2019



